

Authors

Sofía Camila Ruiz Jiménez

B.A. in English and Spanish B.A. in Literature and Philosophy English Teacher

Claudia Patricia Aguirre Vera

B.A. in Philology and Languages
M.A. in Teaching English as a Second/Foreign Language - St. Michael's College, Vermont, USA
English Teacher and Director of Bilingual Program

Raquel Sanmiguel Ardila

B.A. in Education - Modern Languages Emphasis
B.A. in Specialized Translation- Université Paris VIII Saint-Denis, France
M.A. in Education - University of Alicante, Spain and University of Bath, England

Consulting Reviewers

Joel David Kellogg

CELTA diploma- The British Council-Spanish as a foreign language certificate
English teacher - The British Council
English teacher - Universidad Católica de Colombia in conjunction with University of Alabama, USA

Published by



Proofreading: Pedro Lama, Aleyda Gutiérrez Mavesoy

Art Director: Wilson Ardila

Page designer: Grace Ramírez, Yolanda Alarcón, Alexandra Romero

Cover Design: **Leonardo Rivas**Cover illustrations: **Nacho Martínez**

Illustrators: Luis Salcedo, Santiago Díaz, Yein Barreto, Miguel Martínez, Rocío Parra, Eric Riveros, John Hernández

Copyright 2014 © Greenwich-Editorial Norma

ISBN: 9788478737376

DIGITAL EDITION First edition 2020

All rights reserved. No part of this book may be reproduced in any form or by any electronic or mechanical means including information storage and retrieval systems without permission in writing from the publisher.

Any kind of recording, distribution, public communication or transformation of this work can only be made with the authorisation of the owners. Request authorisation from CEDRO (Centro Español de Derechos Reprográficos, www.cedro.org) if you need to photocopy or scan any part of the book.





Where are you from?

1. Circle six nationalities and complete the words below.



Α	G	I	ı	T	Α	L	-	Α	Z
M	E	X	ı	С	Α	Z	D	ı	D
E	R	С	Н	N	Α	F	ı	Α	N
R	M	ı	ı	T	Α	L	0	Α	Α
I	Α	J	Α	Р	Α	Α	Q	Α	U
С	N	ı	Α	X	M	E	X	С	E
Α	U	S	T	R	Α	L	ı	Α	N
N	В	R	Α	Z	ı	L	I	Α	N







<u>Mexican</u>

Α _____

۸

В



2. Write the correct number on the line. Use the bank.

a.





<u>seventy</u>

b.





= _____








= _____

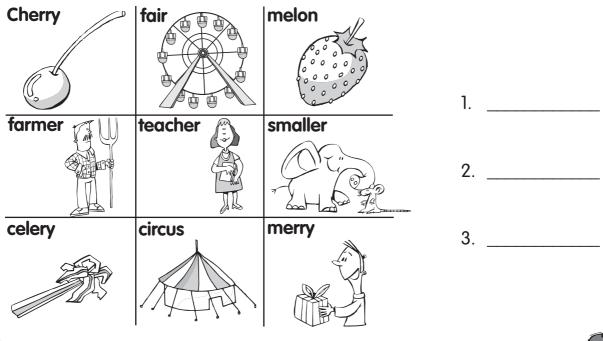




= _____



3. Draw a line through the three words with the sound /ə-/, as in taller. Write the three words on the lines.



What do you want to do?

- 1. Guess and complete the sentences.
 - a. Don't run! I want to walk.
 - **b.** I'm on the playground. I want _____.
 - **c.** Peter is hot. He wants ______.
 - **d.** Susie likes music. She wants ______.
 - **e.** We're at school. We want _____.





2. Draw what you want to do. Then, write.



l	 	 	

3. Ask and answer. Find someone in your class who wants to be a...


What do you I want to want to be? be a writer. Name **Activity** a. Alph wants to be a skier. **4.** Match the question to the answer. **a.** Where are you from? A guitar player. **b.** What do you want to do? I'm South African.

I want to ski.

c. What do you want to be?

3 Cartoons!


1. Read and guess where they are from. Match.



My name's Leo. I'm a lion and I'm


I want to run and play sports.

I want to be a skater.




My name's Happy Kangaroo. I'm

I want to be a driver. I love cars!



I'm the Pink Dolphin. I'm

I'm a swimmer and I want to be a dancer, too.



3. Choose an animal you know well and create your cartoon. Write about it.

This animal is a(n)	
(animal)	
Its name is	
(cartoon's name)	
lt's	
(nationality)	
It wants to be a	This is a picture of
(profession)	




Just for fun!

My guessing machine

1. Colour and cut out page 51. (Follow the directions on it.)





Fold and open again.



3. Fold all the corners to the center.

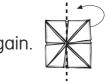


5. Fold to the middle.

4. Turn over



Open. Fold and open again.





laTeRials.

Push to the center and open the flaps.



6. Place index finger and thumb into each corner flap.




7. When you open and close chant "This is the night, this is the day, and this is the mouth of Lillie Mae's".



Routines

1. Draw a line from the times to the clocks.



It's twelve o'clock.

It's eight o'clock.

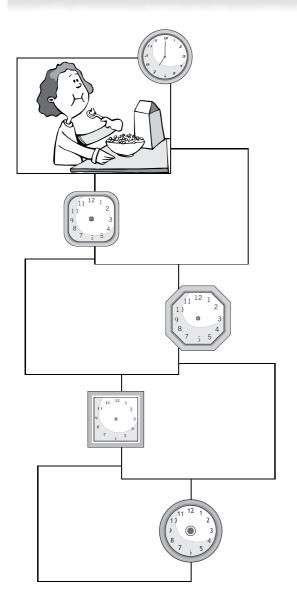
It's six o'clock.

It's three o'clock.





2. Write about your routines and illustrate them. Draw the hands on the clocks.



a. I eat breakfast at seven o'clock.

b. _____

C. _____

d. _____

e. _____

2 Schedules

1. Write about your weekends. Use the bank.





On Saturday I _____ wake up late.

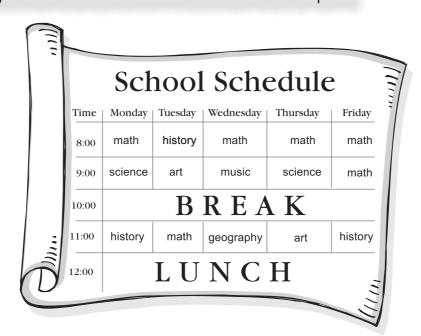
I _____ meet my friends.

On Sunday I _____ go to school.

I _____ go to restaurants.



2. Look at Tony's schedule. Use the bank above to complete.



Tony <u>always</u> has math at 8:00. He _____ has science class at 9:00.

He _____ eats lunch at 12:00. He ____ takes a break at 9:00.